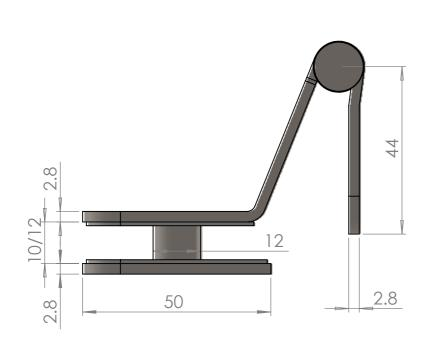
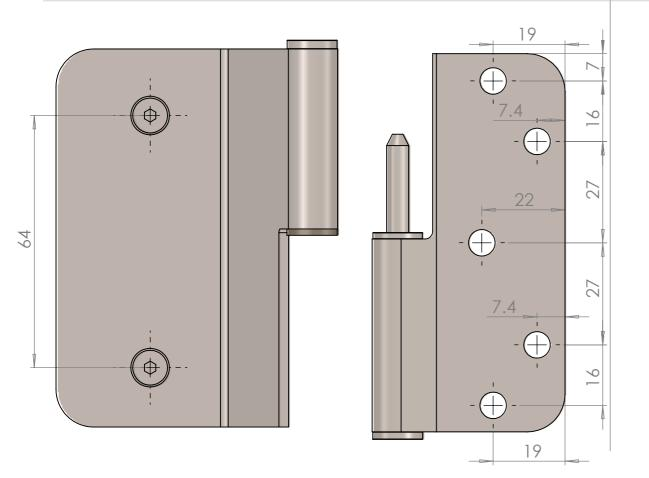
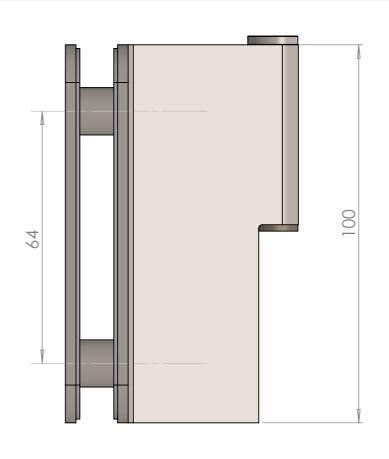
## Product Specification Sheet Hinges | Lift-off Glass Hinge









## **Sheet Notes**

- All dimensions are in mm unless otherwise stated Any dimensions scaled from this drawing are taken at readers own risk

## Product Key Features

304 Grade Stainless SteelBrushed Material Finish:

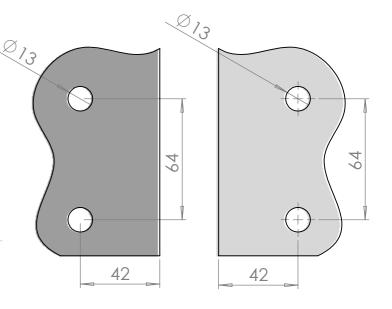
Finish:

Black

Handed: DIN R/L

Max Door Weight: 3 Hinges = 80Kg

## Glass Preparation Details Scale 1:2





T 01730 719 292 E info@bellsure.co.uk W bellsure.co.uk

PRODUCT NAM	elass Hing	ge P	L101R/L	
DRAWING				
SCALE: 1:1	SHEET SIZE: A3	DRAWN BY: BK	CHECKED BY: MJ	DATE: 20/05/13
PROJECT NO.	DRAWING NO.			